

Framingham State University

Academic Advising Survey Report 2022-23

(Appendix H)

Computer Science

Total Respondents: 21

Office of Institutional Assessment

Mark Nicholas, Ph.D.

Jena Shepard, B.S., Assistant Director

Hope Singas, B.A., Administrative Assistant

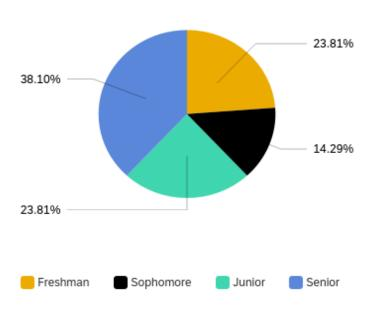
Table of Contents

Class of Respondents	3
Major of Undergraduate Respondents	3
Question 3: How many advising sessions, including telephone and e-mail contacts, have you had with your advisor during this academic year?	
Question 4: How much time did you spend in those sessions on average?	5
Question 5 (a): Have you been able to visit your advisor when you need to?	6
Question 5 (b): Have you been able to spend as much time with your advisor as needed?	7
Question 6: Please describe your experience with your present advisor.	8
Question 7: Did your advisor place final responsibility on you for decision making?	9
Question 8: How would you rate your overall advising experience with your present advisor?	10
Question 9: Rank the three most important purposes for utilizing your advisor	11

Survey Response Report

The following is a detailed analysis of the survey response data.

Class of Respondents

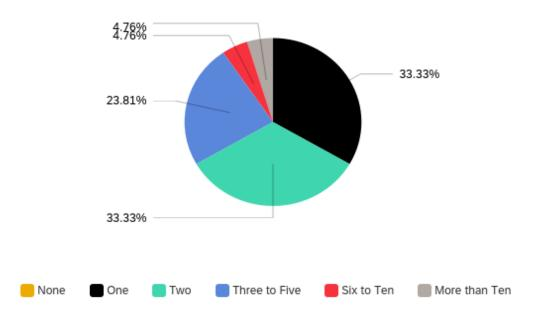


Answer	Response Percent	Response Count
Senior	38.10%	8
Freshman	23.81%	5
Junior	23.81%	5
Sophomore	14.29%	3
Graduate	0.00%	0
Total	100%	21

Major of Undergraduate Respondents

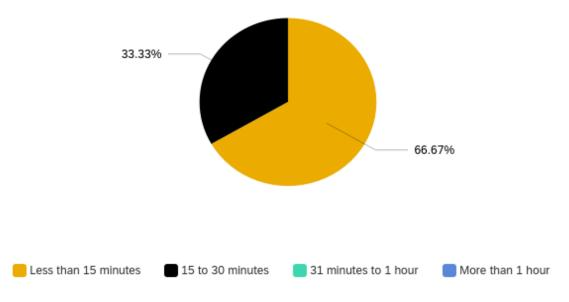
Answer	Response Percent	Response Count
Computer Science	100.00%	21
Total	100%	21

Question 3: How many advising sessions, including telephone and e-mail contacts, have you had with your advisor during this academic year?



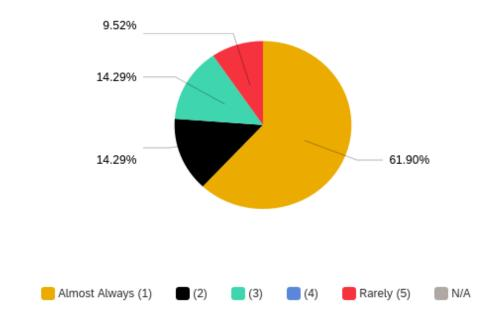
Answer	Response Percent	Response Count
One	33.33%	7
Two	33.33%	7
Three to Five	23.81%	5
Six to Ten	4.76%	1
More than Ten	4.76%	1
Total	100%	21

Question 4: How much time did you spend in those sessions on average?



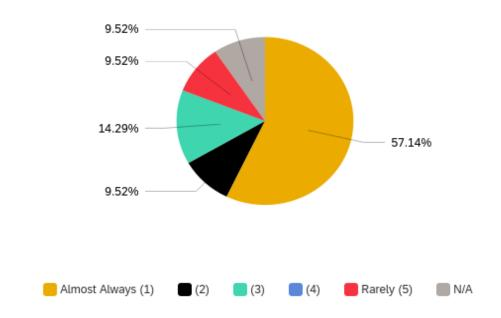
Answer	Response Percent	Response Count
Less than 15 minutes	66.67%	14
15 to 30 minutes	33.33%	7
31 minutes to 1 hour	0.00%	0
More than 1 hour	0.00%	0
Total	100%	21

Question 5 (a): Have you been able to visit your advisor when you need to?



Question	Almost Always (1)	(2)	(3)	(4)	Rarely (5)	N/A	Total
I have been able to visit my advisor when I needed to.	61.90%	14.29%	14.29%	0.00%	9.52%	0.00%	100%
	13	3	3	0	2	0	21

Question 5 (b): Have you been able to spend as much time with your advisor as needed?

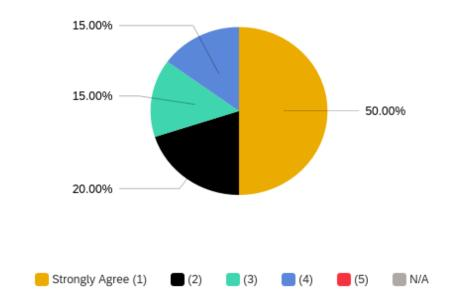


Question	Almost Always (1)	(2)	(3)	(4)	Rarely (5)	N/A	Total
I was able to spend as much time with my advisor as needed.	57.14% 12	9.52% 2	14.29 %	0.00% 0	9.52% 0	9.52% 2	100% 21

Question 6: Please describe your experience with your present advisor.

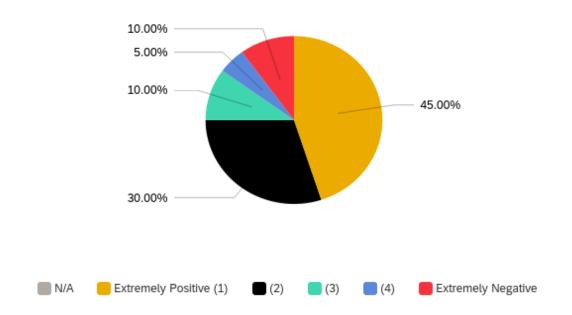
Question	Very Much (1)	(2)	(3)	(4)	Not at All (5)	N/A	Total
Information from my advisor	60.00%	25.00%	10.00%	0.00%	5.00%	0.00%	100%
helped me select courses.	12	5	2	0	1	0	20
My advisor's information about programs helped me clarify my college plans.	35.00% 7	30.00% 6	15.00% 3	10.00 %	10.00 % 2	0.00% 0	100% 20
My advisor's information about career opportunities helped me clarify my career goals.	25.00% 5	15.00 %	15.00% 3	10.00 %	15.00% 3	20.00% 4	100% 20
Information from my advisor clarified or simplified college requirements or procedures (e.g., degree requirements, drop/add, registration, etc.)	40.00 % 8	20.00% 4	15.00 %	10.00% 2	5.00% 1	10.00 % 2	100% 20
I obtained helpful information from my advisor about resources and services on campus (e.g., student services, counseling, financial aid, etc.)	20.00% 4	35.00 %	10.00 % 2	0.00% 0	20.00 % 4	15.00 %	100% 20

Question 7: Did your advisor place final responsibility on you for decision making?



Question	Strongly Agree (1)	(2)	(3)	(4)	Strongly Disagree (5)	N/A	Total
As appropriate, my advisor places final responsibility for making decisions on me	50.00% 10	20.00% 4	15.00%	15.00% 3	0.00% 0	0.00% 0	100% 20

Question 8: How would you rate your overall advising experience with your present advisor?



Question	Extremely Positive (1)	(2)	(3)	(4)	Extremely Negative (5)	N/A	Total
How would you rate your overall advising experience with your present advisor?	45.00% 9	30.00% 6	10.00% 2	5.00% 1	10.00% 2	0.00% 0	100% 20

Question 9: Rank the three most important purposes for utilizing your advisor.

Question	1	2	3	Total
Selecting courses for your schedule (1st)	72.22% 13	16.67%	11.11% 2	100% 18
Information about college requirements and/or procedures (2 nd)	26.67%	53.33% 8	20.00%	100% 15
Discussing a course you are taking (3 rd)	54.54% 6	18.18% 2	27.27% 3	100% 11
Career Planning	27.27% 3	63.64% 7	9.09% 1	100% 11
Information about college services or resources	16.67%	50.00%	33.33% 2	100% 6
Discussing your grades or academic performance	50.00%	33.33% 2	16.67%	100% 6
Choosing a major	42.86 %	28.57%	28.57% 2	100% 7
Getting a signature	16.67%	66.67%	16.67%	100% 6
Personal concerns	50.00%	16.67%	33.33% 2	100% 6
Information about your skills, abilities, potential, etc.	0.00% 0	40.00% 2	60.00% 3	100% 5
Other	100% 0	0.00% 0	0.00% 0	100% 1