

Framingham State University

Academic Advising Survey Report 2022-23

(Appendix H)

Mathematics

Total Respondents: 7

Office of Institutional Assessment

Mark Nicholas, Ph.D.

Jena Shepard, B.S., Assistant Director

Hope Singas, B.A., Administrative Assistant

July 2023

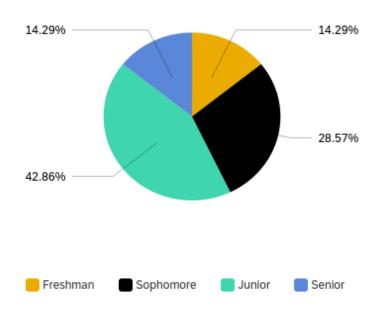
Table of Contents

Class of Respondents	3
Major of Undergraduate Respondents	3
Question 3: How many advising sessions, including telephone and e-mail contacts, have you had with your advisor during this academic year?	
Question 4: How much time did you spend in those sessions on average?	5
Question 5 (a): Have you been able to visit your advisor when you need to?	6
Question 5 (b): Have you been able to spend as much time with your advisor as needed?	7
Question 6: Please describe your experience with your present advisor.	8
Question 7: Did your advisor place final responsibility on you for decision making?	9
Question 8: How would you rate your overall advising experience with your present advisor?	10
Question 9: Rank the three most important purposes for utilizing your advisor	11

Survey Response Report

The following is a detailed analysis of the survey response data.

Class of Respondents

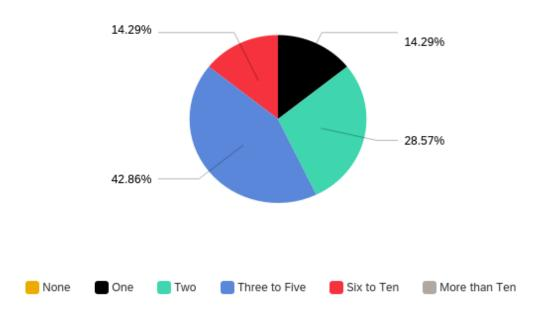


Answer	Response Percent	Response Count
Junior	42.86%	3
Sophomore	28.57%	2
Freshman	14.29%	1
Senior	14.29%	1
Graduate	0.00%	0
Total	100%	7

Major of Undergraduate Respondents

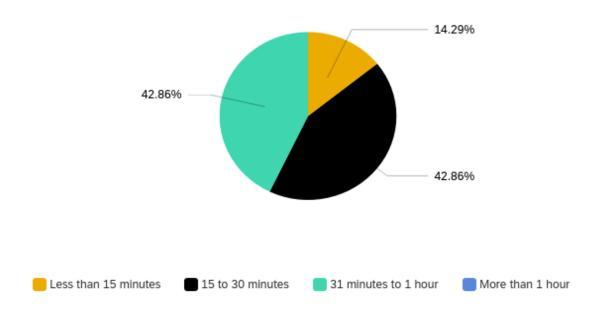
Answer	Response Percent	Response Count
Mathematics	100.00%	7
Total	100%	7

Question 3: How many advising sessions, including telephone and e-mail contacts, have you had with your advisor during this academic year?



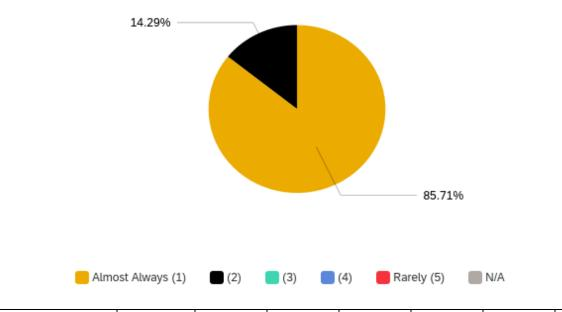
Answer	Response Percent	Response Count
None	0.00%	0
One	14.29%	1
Two	28.57%	2
Three to Five	42.86%	3
Six to Ten	14.29%	1
More than Ten	0.00%	0
Total	100%	7

Question 4: How much time did you spend in those sessions on average?



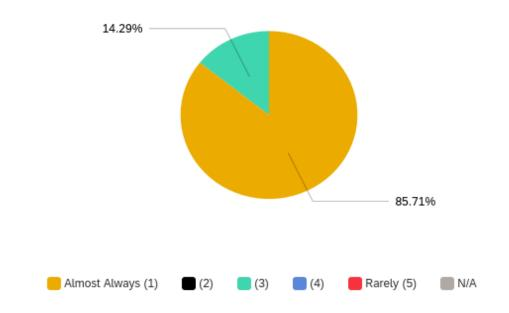
Answer	Response Percent	Response Count
Less than 15 minutes	14.29%	1
15 to 30 minutes	42.86%	3
31 minutes to 1 hour	42.86%	3
More than 1 hour	0.00%	0
Total	100%	7

Question 5 (a): Have you been able to visit your advisor when you need to?



Question	Almost Always (1)	(2)	(3)	(4)	Rarely (5)	N/A	Total
I have been able to visit my advisor when I needed to.	85.71%	14.29%	0.00%	0.00%	0.00%	0.00%	100%
	6	1	0	0	0	0	7

Question 5 (b): Have you been able to spend as much time with your advisor as needed?

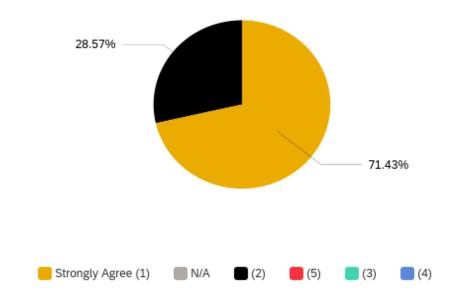


Question	Almost Always (1)	(2)	(3)	(4)	Rarely (5)	N/A	Total
I was able to spend as much time with my advisor as needed.	85.71 6	0.00% 0	14.29 %	0.00% 0	0.00% 0	0.00% 0	100% 7

Question 6: Please describe your experience with your present advisor.

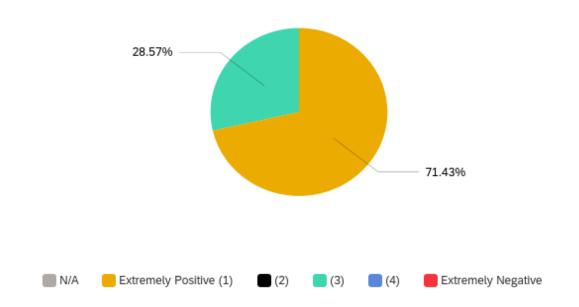
Question	Very Much (1)	(2)	(3)	(4)	Not at All (5)	N/A	Total
Information from my advisor	71.43%	0.00%	14.29%	0.00%	14.29%	0.00%	100%
helped me select courses.	5	0	1	0	1	0	7
My advisor's information about programs helped me clarify my college plans.	71.43% 5	0.00% 0	0.00% 0	14.29 %	14.29% 1	0.00% 0	100% 7
My advisor's information about career opportunities helped me clarify my career goals.	71.43% 5	0.00% 0	14.29% 1	0.00% 0	14.29% 1	0.00% 0	100% 7
Information from my advisor clarified or simplified college requirements or procedures (e.g., degree requirements, drop/add, registration, etc.)	71.43% 5	14.29 % 1	0.00% 0	0.00% 0	14.29 % 1	0.00% 0	100% 7
I obtained helpful information from my advisor about resources and services on campus (e.g., student services, counseling, financial aid, etc.)	71.43% 5	0.00% 0	14.29 % 1	14.29 % 1	0.00% 0	0.00% 0	100% 7

Question 7: Did your advisor place final responsibility on you for decision making?



Question	Strongly Agree (1)	(2)	(3)	(4)	Strongly Disagree (5)	N/A	Total
As appropriate, my advisor places final responsibility for making decisions on me.	71.43% 5	28.57 %	0.00% 0	0.00% 0	0.00% 0	0.00% 0	100% 7

Question 8: How would you rate your overall advising experience with your present advisor?



Question	Extremely Positive (1)	(2)	(3)	(4)	Extremely Negative (5)	N/A	Total
How would you rate your overall advising experience with your present advisor?	71.43%	0.00%	28.57%	0.00%	0.00%	0.00%	100%
	5	0	2	0	0	0	7

Question 9: Rank the three most important purposes for utilizing your advisor.

Question	1	2	3	Total
Selecting courses for your schedule (1st)	50.00%	16.67% 1	33.33% 2	100% 6
Information about college requirements and/or procedures (2 nd)	40.00 % 2	0.00% 0	60.00% 3	100% 5
Discussing a course you are taking (3 rd)	33.33% 1	66.67% 2	00.00% 0	100% 3
Discussing your grades or academic performance	0.00% 0	66.67% 2	33.33 %	100% 3
Career Planning	50.00 %	0.00% 0	50.00% 1	100% 2
Information about college services or resources	0.00%	100%	0.00%	100%
	0	1	0	1
Personal concerns	0.00%	100%	0.00%	100%
	0	1	0	1
Choosing a major	0.00%	0.00%	0.00%	100%
	0	0	0	0
Information about your skills, abilities, potential, etc.	0.00%	0.00%	0.00%	100%
	0	0	0	0
Getting a signature	0.00%	0.00%	0.00%	100%
	0	0	0	0
Other	0.00%	0.00%	0.00%	100%
	0	0	0	0