Framingham State University

Academic Advising Survey Report 2019-20

(Appendix H)

Health and Wellness

Total Respondents: 3

Office of Institutional Assessment

Mark Nicholas, Ph.D.

Brittany Brown, M.Ed., Staff Assistant

Jena Shepard, B.S., Administrative Assistant

June 2020

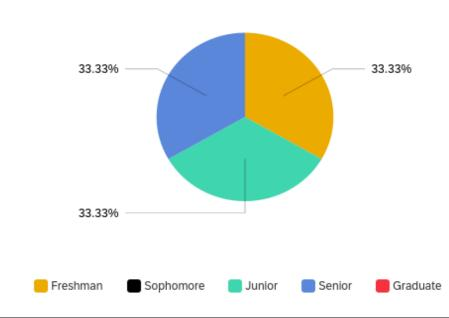
Table of Contents

Class of Respondents	3
Major of Undergraduate Respondents	3
Question 3: How many advising sessions, including telephone and e-mail contacts, have you had with your advisor during this academic year?	
Question 4: How much time did you spend in those sessions on average?	5
Question 5 (a): Have you been able to visit your advisor when you need to?	6
Question 5 (b): Have you been able to spend as much time with your advisor as needed?	7
Question 6: Please describe your experience with your present advisor.	8
Question 7: Did your advisor place final responsibility on you for decision making?	8
Question 8: How would you rate your overall advising experience with your present advisor?	9
Question 9: Rank the three most important purposes for utilizing your advisor	10
Question 26: Please indicate your level of agreement with the items below based on your experience	.10

Survey Response Report

The following is a detailed analysis of the survey response data.

Class of Respondents

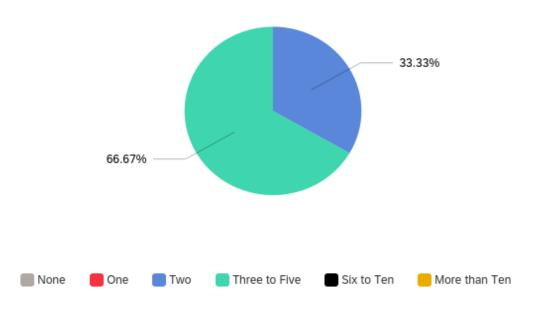


Answer	Response Percent	Response Count
Freshman	33.33%	1
Junior	33.33%	1
Senior	33.33%	1
Sophomore	0.00%	0
Graduate	0.00%	0
Total	100%	3

Major of Undergraduate Respondents

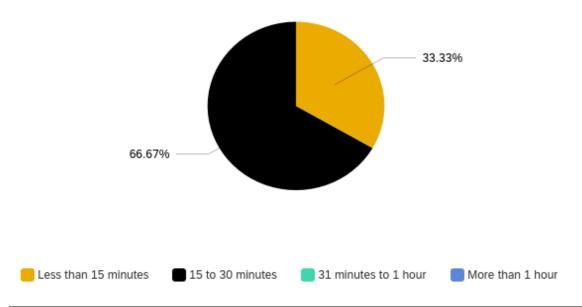
Answer	Response Percent	Response Count
Health and Wellness	100.00%	3
Total	100%	3

Question 3: How many advising sessions, including telephone and e-mail contacts, have you had with your advisor during this academic year?



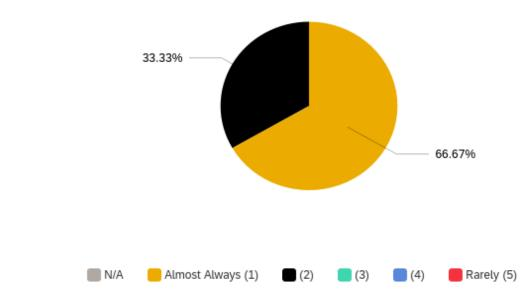
Answer	Response Percent	Response Count
Three to Five	66.67%	2
Two	33.33%	1
None	0.00%	0
One	0.00%	0
Six to Ten	0.00%	0
More than Ten	0.00%	0
Total	100%	3

Question 4: How much time did you spend in those sessions on average?



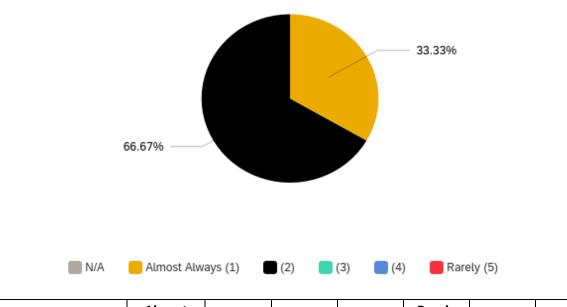
Answer	Response Percent	Response Count
15 to 30 minutes	66.67%	2
Less than 15 minutes	33.33%	1
31 minutes to 1 hour	0.00%	0
More than 1 hour	0.00%	0
Total	100%	3

Question 5 (a): Have you been able to visit your advisor when you need to?



Question	Almost Always (1)	(2)	(3)	(4)	Rarely (5)	N/A	Total
I have been able to	66.67%	33.33%	0.00%	0.00%	0.00%	0.00%	100%
visit my advisor when I needed to.	2	1	0	0	0	0	3

Question 5 (b): Have you been able to spend as much time with your advisor as needed?



Question	Almost Always (1)	(2)	(3)	(4)	Rarely (5)	N/A	Total
I was able to spend as much time with my advisor as needed.	33.33% 1	66.67% 2	0.00% 0	0.00% 0	0.00% 0	0.00% 0	100% 0

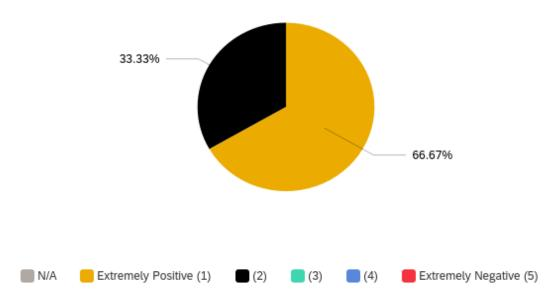
Question 6: Please describe your experience with your present advisor.

Question	Very Much (1)	(2)	(3)	(4)	Not at All (5)	N/A	Total
Information from my advisor	66.67%	33.33%	0.00%	0.00%	0.00%	0.00%	100%
helped me select courses.	2	1	0	0	0	0	3
My advisor's information	66.67%	0.00%	33.33%	0.00%	0.00%	0.00%	100%
about programs helped me	2	0.00%	33.33 <i>7</i> 0	0.00%	0.00%	0.00%	3
clarify my college plans.	۷	U	1	O	U	U	3
My advisor's information							
about career opportunities	66.67%	0.00%	33.33%	0.00%	0.00%	0.00%	100%
helped me clarify my career	2	0	1	0	0	0	3
goals.							
Information from my advisor							
clarified or simplified college	66.67%	0.00%	33.33%	0.00%	0.00%	0.00%	100%
requirements or procedures	2	0.00%	33.33 <i>7</i> 0	0.00%	0.00%	0.00%	3
(e.g., degree requirements,	2		1	U	U	U	3
drop/add, registration, etc.)							
I obtained helpful							
information from my advisor							
about resources and	66.67%	33.33%	0.00%	0.00%	0.00%	0.00%	100%
services on campus (e.g.,	2	1	0	0	0	0	3
student services, counseling,							
financial aid, etc.)							

Question 7: Did your advisor place final responsibility on you for decision making?

Question	Strongly Agree (1)	(2)	(3)	(4)	Strongly Disagree (5)	N/A	Total
As appropriate, my advisor places final responsibility for making decisions on me.	0.00% 0	100.00% 3	0.00% 0	0.00% 0	0.00% 0	0.00% 0	100 %

Question 8: How would you rate your overall advising experience with your present advisor?



Question	Extremely Positive (1)	(2)	(3)	(4)	Extremely Negative (5)	N/A	Total
How would you rate your overall advising experience with your present advisor?	66.67% 2	33.33% 1	0.00% 0	0.00% 0	0.00% 0	0.00% 0	100% 3

Question 9: Rank the three most important purposes for utilizing your advisor.

Question	1	2	3	Total
Colorting accuracy for very calcula	100.00%	0.00%	0.00%	100%
Selecting courses for your schedule	3	0	0	3
Discussing your grades or academic performance	0.00%	50.00%	50.00%	100%
Discussing your grades or academic performance	0	1	1	2
Discussing a course you are taking	0.00%	0.00%	100.00%	100%
Discussing a course you are taking	0	0	1	1
Information about college requirements and/or procedures	0.00%	100.00%	0.00%	100%
information about college requirements and/or procedures	0	1	0	1
Personal concerns	0.00%	0.00%	100.00%	100%
Personal concerns	0	0	1	1
Information about your skills, abilities, notantial, etc.	0.00%	100.00%	0.00%	100%
Information about your skills, abilities, potential, etc.	0	1	0	1
Career Planning	0.00%	0.00%	0.00%	100%
Career Planning	0	0	0	0
Choosing a major	0.00%	0.00%	0.00%	100%
Choosing a major	0	0	0	0
Catting a cignature	0.00%	0.00%	0.00%	100%
Getting a signature	0	0	0	0
Information about college convices or recourses	0.00%	0.00%	0.00%	100%
Information about college services or resources	0	0	0	0
Othor	0.00%	0.00%	0.00%	100%
Other	0	0	0	0

Question 26: Please indicate your level of agreement with the items below based on your experience:

Question	Strongly Agree	Agree	Neutral	Disagree	Strongly Disagree	N/A	Total
The Food and Nutrition Department offers specific information regarding career paths and internships	33.33% 1	33.33% 1	33.33% 1	0.00% 0	0.00% 0	0.00% 0	100% 3
I was happy with the advice I received from my assigned advisor and other Food and Nutrition faculty	66.67% 2	33.33% 1	0.00% 0	0.00% 0	0.00% 0	0.00% 0	100% 3
I was comfortable discussing my post-graduate plans with at least one Food and Nutrition faculty member	33.33% 1	33.33 %	33.33% 1	0.00% 0	0.00% 0	0.00% 0	100% 3