# Framingham State University

# **Academic Advising Survey Report 2019-20**

(Appendix H)

#### **Liberal Studies**

**Total Respondents: 6** 

# Office of Institutional Assessment

Mark Nicholas, Ph.D.

Brittany Brown, M.Ed., Staff Assistant

Jena Shepard, B.S., Administrative Assistant

June 2020

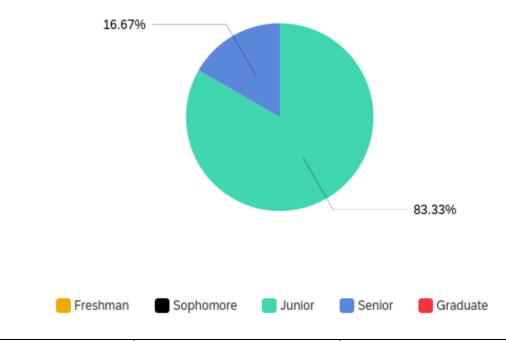
## **Table of Contents**

Class of Respondents	3
Major of Undergraduate Respondents	3
Question 3: How many advising sessions, including telephone and e-mail contacts, have you had with your advisor during this academic year?	
Question 4: How much time did you spend in those sessions on average?	5
Question 5 (a): Have you been able to visit your advisor when you need to?	6
Question 5 (b): Have you been able to spend as much time with your advisor as needed?	7
Question 6: Please describe your experience with your present advisor	8
Question 7: Did your advisor place final responsibility on you for decision making?	9
Question 8: How would you rate your overall advising experience with your present advisor?	10
Question 9: Rank the three most important purposes for utilizing your advisor	11

#### **Survey Response Report**

The following is a detailed analysis of the survey response data.

#### **Class of Respondents**

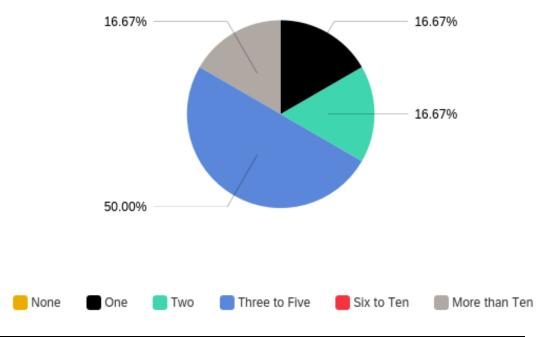


Answer	Response Percent	Response Count
Junior	83.33%	5
Senior	16.67%	1
Freshman	0.00%	0
Sophomore	0.00%	0
Graduate	0.00%	0
Total	100%	6

## **Major of Undergraduate Respondents**

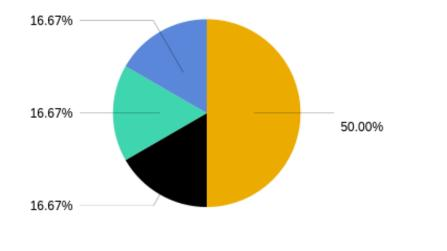
Answer	Response Percent	Response Count
Liberal Studies	100.00%	6
Total	100%	6

Question 3: How many advising sessions, including telephone and e-mail contacts, have you had with your advisor during this academic year?



Answer	Response Percent	Response Count
Three to Five	50.00%	3
One	16.67%	1
Two	16.67%	1
More than Ten	16.67%	1
None	0.00%	0
Six to Ten	0.00%	0
Total	100%	6

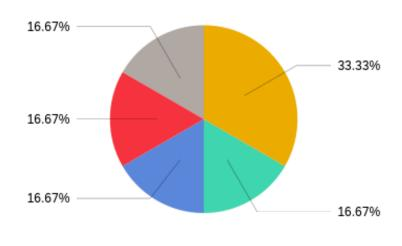
Question 4: How much time did you spend in those sessions on average?



Less than 15 minutes	15 to 30 minutes	31 minutes to 1 hour	More than 1 hour
----------------------	------------------	----------------------	------------------

Answer	Response Percent	Response Count
Less than 15 minutes	50.00%	3
15 to 30 minutes	16.67%	1
31 minutes to 1 hour	16.67%	1
More than 1 hour	16.67%	1
Total	100%	6

# Question 5 (a): Have you been able to visit your advisor when you need to?



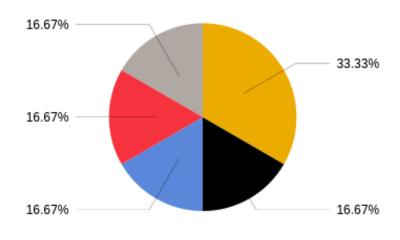
Almost Always (1)	(2)	(3)	(4)	Rarely (5)	N/A

Question	Almost Always (1)	(2)	(3)	(4)	Rarely (5)	N/A	Total
I have been able to visit my advisor when I needed to.	<b>33.33</b> % 2	<b>0.00%</b> 0	<b>16.67%</b> 1	<b>16.67%</b> 1	<b>16.67%</b> 1	<b>16.67%</b> 1	<b>100%</b> 6

Rarely (5)

N/A

# Question 5 (b): Have you been able to spend as much time with your advisor as needed?



Question	Almost Always (1)	(2)	(3)	(4)	Rarely (5)	N/A	Total
I was able to spend as much time with my advisor as needed.	<b>33.33%</b> 2	<b>16.67%</b> 1	<b>0.00%</b> 0	<b>16.67%</b> 1	<b>16.67%</b> 1	<b>16.67%</b> 1	<b>100%</b> 6

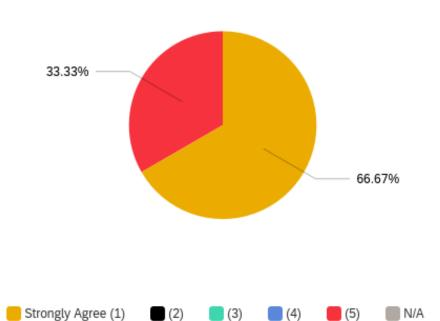
(3)

Almost Always (1)

Question 6: Please describe your experience with your present advisor.

Question	Very Much (1)	(2)	(3)	(4)	Not at All (5)	N/A	Total
Information from my advisor	66.67%	0.00%	16.67%	16.67%	0.00%	0.00%	100%
helped me select courses.	4	0	1	1	0	0	6
My advisor's information	33.33%	33.33%	0.00%	16.67%	16.67%	0.00%	100%
about programs helped me	2 33.33 %	2	0.00%	10.07%	10.07%	0.00%	6
clarify my college plans.	2	2	O	1	1	U	O
My advisor's information							
about career opportunities	50.00%	0.00%	0.00%	0.00%	33.33%	16.67%	100%
helped me clarify my career	3	0	0	0	2	1	6
goals.							
Information from my advisor							
clarified or simplified college	66.67%	0.00%	16.67%	16.67%	0.00%	0.00%	100%
requirements or procedures	4	0.00%	10.07%	10.07%	0.00%	0.00%	6
(e.g., degree requirements,	4	U	1	1	U	U	O
drop/add, registration, etc.)							
I obtained helpful							
information from my advisor							
about resources and services	50.00%	0.00%	0.00%	16.67%	33.33%	0.00%	100%
on campus (e.g., student	3	0	0	1	2	0	6
services, counseling, financial							
aid, etc.)							

Question 7: Did your advisor place final responsibility on you for decision making?

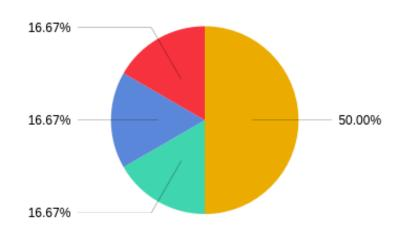


(3)

(5)

rongly ree (1)	(2)	(3)	(4)	Strongly Disagree (5)	N/A	Total
6.67%	0.00%	0.00%	0.00%	33.33%	0.00%	100%
4	0	0	0	2	0	6
5	ree (1) 5.67%	ree (1) (2) 5.67% 0.00%	ree (1) (2) (3) 5.67% 0.00% 0.00%	ree (1) (2) (3) (4) 5.67% 0.00% 0.00% 0.00%	ree (1) (2) (3) (4) Disagree (5) 5.67% 0.00% 0.00% 0.00% 33.33%	ree (1) (2) (3) (4) Disagree (5) N/A 5.67% 0.00% 0.00% 0.00% 33.33% 0.00%

Question 8: How would you rate your overall advising experience with your present advisor?



Question	Extremely	(2)	(3)	(4)	Extremely	N/A	То	
Extremely Positive (1)		(2)	(3)	(4) <b>=</b> E	Extremely Negativ	ve N	■ N/A	

Question	Extremely Positive (1)	(2)	(3)	(4)	Extremely Negative (5)	N/A	Total
How would you rate your overall advising experience with your present advisor?	<b>50.00%</b>	<b>0.00%</b>	<b>16.67%</b>	<b>16.67%</b>	<b>16.67%</b>	<b>0.00%</b>	<b>100%</b>
	3	0	1	1	1	0	6

Question 9: Rank the three most important purposes for utilizing your advisor.

Question	1	2	3	Total
Selecting courses for your schedule	50.00%	50.00%	0.00%	100%
Selecting courses for your schedule		2	0	4
Information about college requirements and/or procedures	33.33%   33.33%   3		100%	
information about conege requirements and/or procedures	1	1	1	3
Discussing a source you are taking	50.00%	50.00%	0.00%	100%
Discussing a course you are taking	1	1	0	2
Discussing your grades or academic performance	0.00%	0.00%	100.00%	100%
Discussing your grades or academic performance	0	0	2	2
Information about vous skills, abilities, national at-	0.00%         0.00%         100.00%         100.00%           0         0         2	100%		
Information about your skills, abilities, potential, etc.	0	0	2	2
Caraca Blancing	100.00%	50.00%         50.00%         0.00%         1           0.00%         0.00%         100.00%         1           0         0         0         2           0.00%         0.00%         100.00%         1           0         0         2         1           100.00%         0.00%         0.00%         1           0         0         0         0           0         0         0.00%         1           0         0         0.00%         1           0         0.00%         100.00%         1           0         0         1         0	100%	
Career Planning	1	0	0	1
Downson all composition	0.00% 100.00% 0.00% 100		100%	
Personal concerns	0	1	0	1
Information about adjust on the continuous and accounts	0.00%	50.00%   0.00%   1   1   1   1   1   1   1   1   1	100%	
Information about college services or resources	0	0	1	1
Othor	100.00%     0.00%     0.00%     100       1     0     0     0       0.00%     100.00%     0.00%     10       0     1     0     0       0     0     100.00%     10       0     0     1     0	100%		
Other	1	0	0	1
Catting a signature	0.00%	0.00% 100.00% 0.00% 10		100%
Getting a signature	0	1	0	1
Chaosing a major	0.00%	0.00%	0.00%	100%
Choosing a major	0	0	0	0

#### Other

Registering for courses that I will be most successful in to graduate with the highest GPA possible for my major. Also to find classes I will enjoy and do well in.