Framingham State University



Academic Advising Survey Report 2021-22

(Appendix H)

Target Population: 2772

Total Respondents: 350

Response Rate: 12.63%

Office of Institutional Assessment

Mark Nicholas, Ph.D.

Jena Shepard, B.S., Administrative Assistant

June 2022

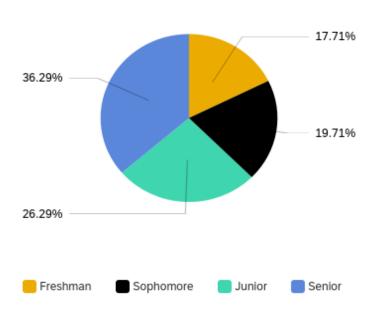
Table of Contents

Class of Respondents	3
Major of Undergraduate Respondents	3
Question 3: How many advising sessions, including telephone and e-mail contacts, have you had with your advisor during this academic year?	
Question 4: How much time did you spend in those sessions on average?	6
Question 5 (a): Have you been able to visit your advisor when you need to?	7
Question 5 (b): Have you been able to spend as much time with your advisor as needed?	8
Question 6: Please describe your experience with your present advisor.	9
Question 7: Did your advisor place final responsibility on you for decision making?	10
Question 8: How would you rate your overall advising experience with your present advisor?	11
Question 9: Rank the three most important purposes for utilizing your advisor	12

Survey Response Report

The following is a detailed analysis of the survey response data.

Class of Respondents



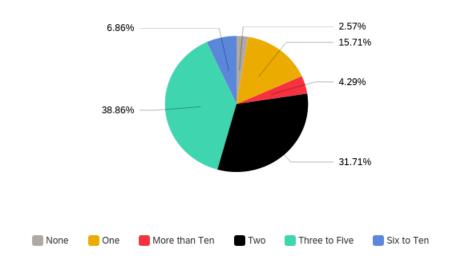
Answer	Response Percent	Response Count
Senior	36.29%	127
Junior	26.29%	92
Sophomore	19.71%	69
Freshman	17.71%	62
Total	100%	350

Major of Undergraduate Respondents

Answer	Response Percent	Response Count
Psychology	10.57%	37
Biology	10.29%	36
Criminology	6.86%	24
Food and Nutrition	6.57%	23
Management	4.86%	17
Computer Science	4.86%	17
English	4.57%	16
Child and Family Studies	4.00%	14
Fashion Design and Retailing	3.71%	13

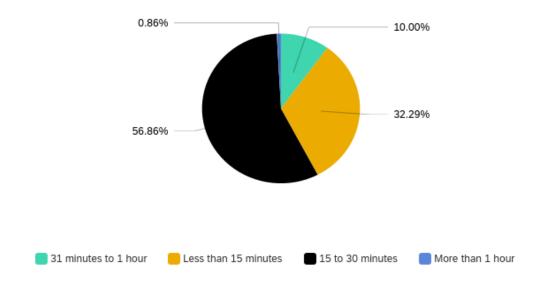
Liberal Studies	3.43%	12
Education - Elementary Education	3.14%	11
Marketing	2.86%	10
Accounting	2.86%	10
Education - Early Childhood Education	2.57%	9
History	2.57%	9
Sociology	2.29%	8
Mathematics	2.29%	8
Communication Arts	2.00%	7
American Sign Language	2.00%	7
Health and Wellness	1.71%	6
Nursing	1.71%	6
Political Science	1.43%	5
Business and Information Technology	1.43%	5
Art - Studio Art	1.43%	5
Undeclared	1.43%	5
Biochemistry	1.14%	4
Environmental Science and Policy	1.14%	4
Finance	1.14%	4
Environmental Studies and Sustainability	0.86%	3
International Business	0.86%	3
Global Studies	0.57%	2
Spanish	0.57%	2
Chemistry	0.57%	2
Food Science	0.57%	2
Hospitality and Tourism Management	0.29%	1
Earth Science	0.29%	1
Pre-Engineering	0.29%	1
World Languages	0.29%	1
Commercial Photography	0.00%	0
Geography	0.00%	0
Liberal Studies-Interdisciplinary	0.00%	0
Art - Art History	0.00%	0
Economics	0.00%	0
Total	100%	350

Question 3: How many advising sessions, including telephone and e-mail contacts, have you had with your advisor during this academic year?



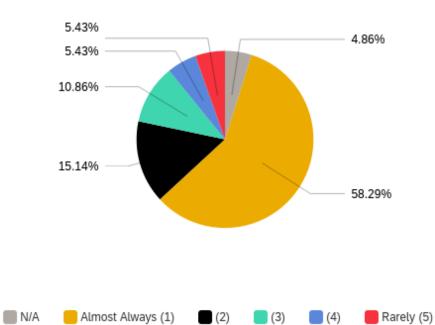
Answer	Response Percent	Response Count
Three to Five	38.86%	136
Two	31.71%	111
One	15.71%	55
Six to Ten	6.86%	24
More than Ten	4.29%	15
None	2.57%	9
Total	100%	350

Question 4: How much time did you spend in those sessions on average?



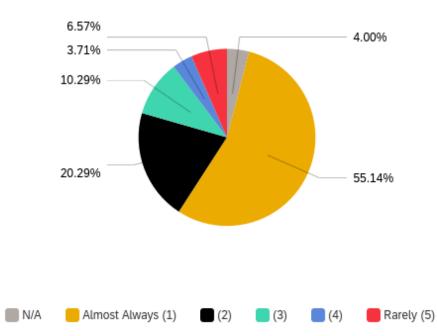
Answer	Response Percent	Response Count
15 to 30 minutes	56.86%	199
Less than 15 minutes	32.29%	113
31 minutes to 1 hour	10.00%	35
More than 1 hour	0.86%	3
Total	100%	350

Question 5 (a): Have you been able to visit your advisor when you need to?



Question	Almost Always (1)	(2)	(3)	(4)	Rarely (5)	N/A	Total
I have been able to visit my advisor when I needed to.	58.29% 204	15.14% 53	10.86% 38	5.43% 19	5.43% 19	4.86% 17	100% 350

Question 5 (b): Have you been able to spend as much time with your advisor as needed?

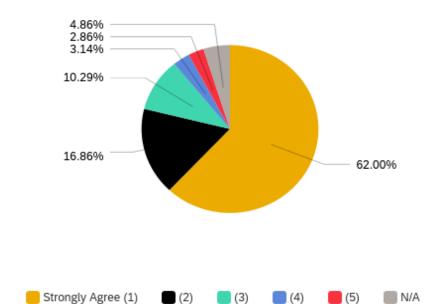


Question	Almost Always (1)	(2)	(3)	(4)	Rarely (5)	N/A	Total
I was able to spend as much time with my advisor as needed.	55.14%	20.29 %	10.29%	3.71%	6.57%	4.00%	100%
	193	71	36	13	23	14	350

Question 6: Please describe your experience with your present advisor.

Question	Very Much (1)	(2)	(3)	(4)	Not at All (5)	N/A	Total
Information from my advisor helped me select courses.	54.57% 191	22.86% 80	9.14% 32	6.29% 22	4.57% 16	2.57% 9	100% 350
My advisor's information about programs helped me clarify my college plans.	48.86% 171	18.86% 66	13.71% 48	5.43% 19	7.43% 26	5.71% 20	100% 350
My advisor's information about career opportunities helped me clarify my career goals.	38.29% 134	14.29% 50	15.71% 55	8.57% 30	10.00% 35	13.14% 46	100% 350
Information from my advisor clarified or simplified college requirements or procedures (e.g., degree requirements, drop/add, registration, etc.)	52.86% 185	19.14% 67	13.43% 47	4.86% 17	5.71% 20	4.00 % 14	100% 350
I obtained helpful information from my advisor about resources and services on campus (e.g., student services, counseling, financial aid, etc.)	44.00 % 154	14.86% 52	15.14% 53	6.57% 23	8.29% 29	11.14% 39	100% 350

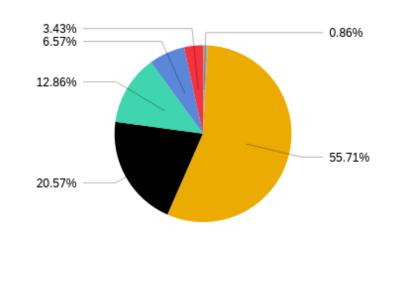
Question 7: Did your advisor place final responsibility on you for decision making?



Question	Strongly Agree (1)	(2)	(3)	(4)	Strongly Disagree (5)	N/A	Total
As appropriate, my advisor places final responsibility for making decisions on me.	62.00 % 217	16.86% 59	10.29% 36	3.14% 11	2.86% 10	4.86% 17	100% 350

Extremely Negative

Question 8: How would you rate your overall advising experience with your present advisor?



Question	Extremely Positive (1)	(2)	(3)	(4)	Extremely Negative (5)	N/A	Total
How would you rate your overall advising experience with your present advisor?	55.71% 195	20.57% 72	12.86% 45	6.57% 23	3.43% 12	0.86% 3	100% 350

Extremely Positive (1)

N/A

Question 9: Rank the three most important purposes for utilizing your advisor.

Answer	Response Percent	Percent of Cases*	Response Count
Selecting courses for your schedule (1st)	26.10%	78.29%	274
Career Planning (2 nd)	18.29%	54.86%	192
Information about college requirements and/or procedures (3 rd)	15.81%	47.43%	166
Discussing a course you are taking	11.90%	35.71%	125
Discussing your grades or academic performance	6.86%	20.57%	72
Information about your skills, abilities, potential, etc.	4.95%	14.86%	52
Personal concerns	4.19%	12.57%	44
Information about college services or resources	4.19%	12.57%	44
Getting a signature	3.33%	10.00%	35
Choosing a major	3.24%	9.71%	34
Other	1.14%	3.43%	12
Total	100%		1050

^{*}Percent of Cases (Number of times the factor was selected divided by the sample size)