Framingham State University



Academic Advising Survey Report 2020-21

(Appendix H)

Fashion Design and Retailing

Total Respondents: 19

Office of Institutional Assessment

Mark Nicholas, Ph.D.

Brittany Brown, M.Ed., Staff Assistant

Jena Shepard, B.S., Administrative Assistant

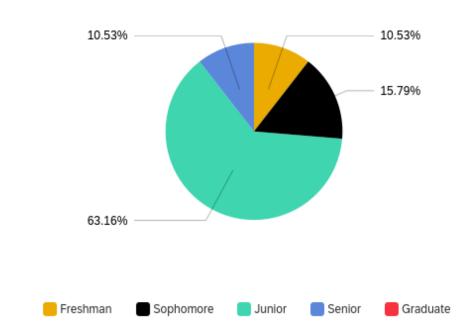
Table of Contents

Class of Respondents	3
Major of Undergraduate Respondents	3
Question 3: How many advising sessions, including telephone and e-mail contacts, have you had with your advisor during this academic year?	
Question 4: How much time did you spend in those sessions on average?	5
Question 5 (a): Have you been able to visit your advisor when you need to?	6
Question 5 (b): Have you been able to spend as much time with your advisor as needed?	7
Question 6: Please describe your experience with your present advisor	8
Question 7: Did your advisor place final responsibility on you for decision making?	9
Question 8: How would you rate your overall advising experience with your present advisor?	10
Question 9: Rank the three most important purposes for utilizing your advisor	11

Survey Response Report

The following is a detailed analysis of the survey response data.

Class of Respondents

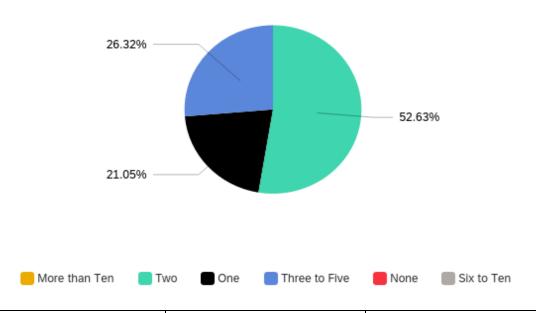


Answer	Response Percent	Response Count
Junior	63.16%	12
Sophomore	15.79%	3
Freshman	10.53%	2
Senior	10.53%	2
Graduate	0.00%	0
Total	100%	19

Major of Undergraduate Respondents

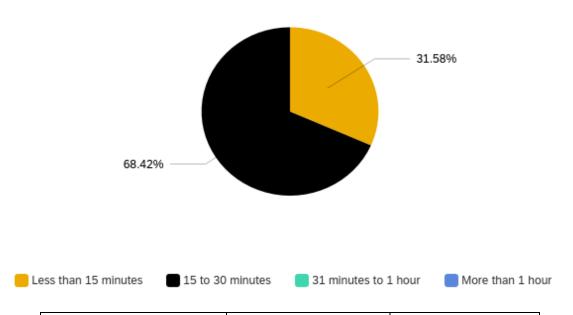
Answer	Response Percent	Response Count
Fashion Design and Retailing	100.00%	19
Total	100%	19

Question 3: How many advising sessions, including telephone and e-mail contacts, have you had with your advisor during this academic year?



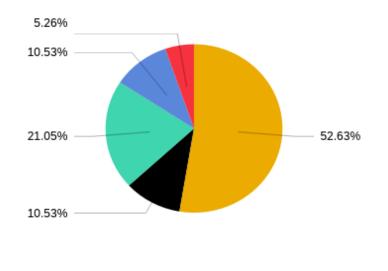
Answer	Response Percent	Response Count
Two	52.63%	10
Three to Five	26.32%	5
One	21.05%	4
None	0.00%	0
Six to Ten	0.00%	0
More than Ten	0.00%	0
Total	100%	19

Question 4: How much time did you spend in those sessions on average?



Answer	Response Percent	Response Count
15 to 30 minutes	68.42%	13
Less than 15 minutes	31.58%	6
31 minutes to 1 hour	0.00%	0
More than 1 hour	0.00%	0
Total	100%	19

Question 5 (a): Have you been able to visit your advisor when you need to?



(3)

4

Almost Always (1)

10

(2)

2

Question	Almost Always (1)	(2)	(3)	(4)	Rarely (5)	N/A	Total
I have been able	52.63%	10.53%	21.05%	10.53%	5.26%	0.00%	100%

(4)

2

Rarely (5)

1

N/A

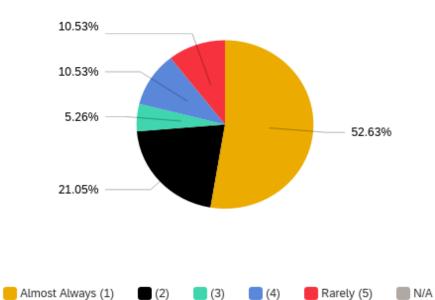
0

19

to visit my advisor

when I needed to.

Question 5 (b): Have you been able to spend as much time with your advisor as needed?



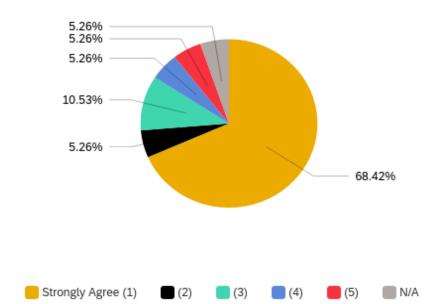
Question	Almost Always (1)	(2)	(3)	(4)	Rarely (5)	N/A	Total
I was able to spend as much time with my advisor as needed.	52.63% 10	21.05 % 4	5.26% 1	10.53% 2	10.53% 2	0.00% 0	100% 19

(3)

Question 6: Please describe your experience with your present advisor.

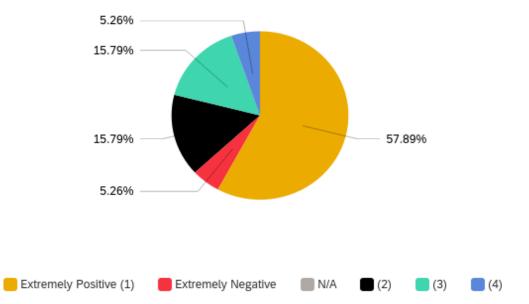
Question	Very Much (1)	(2)	(3)	(4)	Not at All (5)	N/A	Total
Information from my advisor helped me select courses.	57.89 % 11	15.79% 3	10.53% 2	10.53% 2	5.26% 1	0.00% 0	100% 19
My advisor's information about programs helped me clarify my college plans.	47.37% 9	15.79% 3	15.79% 3	15.79% 3	5.26% 1	0.00% 0	100% 19
My advisor's information about career opportunities helped me clarify my career goals.	36.84% 7	15.79% 3	10.53% 2	21.05 % 4	10.53% 2	5.26% 1	100% 19
Information from my advisor clarified or simplified college requirements or procedures (e.g., degree requirements,	47.37% 9	31.58% 6	5.26% 1	10.53% 2	5.26 %	0.00% 0	100% 19
drop/add, registration, etc.) I obtained helpful information from my advisor about resources and services on campus (e.g.,	47.37% 9	10.53%	5.26%	21.05%	5.26%	10.53%	100%
student services, counseling, financial aid, etc.)			_	7	_		13

Question 7: Did your advisor place final responsibility on you for decision making?



Question	Strongly Agree (1)	(2)	(3)	(4)	Strongly Disagree (5)	N/A	Total
As appropriate, my	60.420/	F 260/	40 530/	F 260/	F 260/	F 260/	1000/
advisor places final	68.42%	5.26%	10.53%	5.26%	5.26%	5.26%	100%
responsibility for making	13	1	2	1	1	1	19
decisions on me.							

Question 8: How would you rate your overall advising experience with your present advisor?



Question	Extremely Positive (1)	(2)	(3)	(4)	Extremely Negative (5)	N/A	Total
How would you rate your overall advising experience with your present advisor?	57.89% 11	15.79% 3	15.79% 3	5.26% 1	5.26% 1	0.00% 0	100 % 19

Question 9: Rank the three most important purposes for utilizing your advisor.

Question	1	2	3	Total
Selecting courses for your schedule (1st)		41.18%	23.53%	100%
		7	4	17
Career Planning (2 nd)	37.50%	31.25%	31.25%	100%
Career Planning (2)	6	5	5	16
Discussing a course you are tolding (2rd)	37.50%	37.50%	25.00%	100%
Discussing a course you are taking (3 rd)	3	3	2	8
Information about college requirements and/or procedures		14.29%	42.86%	100%
		1	3	7
Information about vormabilla abilities material ata		20.00%	60.00%	100%
Information about your skills, abilities, potential, etc.	1	1	3	5
Personal concerns		50.00%	50.00%	100%
Fersonal concerns	0	1	1	2
Discussing your grades or academic performance	0.00%	0.00%	100.00%	100%
Discussing your grades or academic performance	0	0	1	1
Getting a signature	0.00%	100.00%	0.00%	100%
Getting a signature	0	1	0	1
Information about college services or resources	0.00%	0.00%	0.00%	100%
information about conege services of resources	0	0	0	0
Choosing a major	0.00%	0.00%	0.00%	100%
Choosing a major	0	0	0	0
Other	0.00%	0.00%	0.00%	100%
Other	0	0	0	0